

www.pall.com

Athalon[™] Filters

For hydraulic and lubrication oils Beta_{x(c)}≥2000 Rated Stress Resistant filter Technology (SRT)



Filtration. Separation. Solution.sm

Keeping Fluids the Cleanest, L

The Ultimate in Filter Performance

Pall's Athalon[™] hydraulic and lube oil filters combine Beta_{x(c)}≥2000 rated, stress-resistant filter technology and a full range of housings to provide the greatest overall filter performance and value available in industry today.

Laid Over Pleat (LOP) Filter Media Geometry

- Maximizes filtration area
- Increases flow handling capability
- Reduces filter element size

Stress-Resistant Filter Medium

- Improves fluid cleanliness consistency
- Improves performance in 'real world' conditions

Anti-Static Construction

- Minimizes static charge generation
- Prevents damage to filter element, housing, or fluid due to static discharge

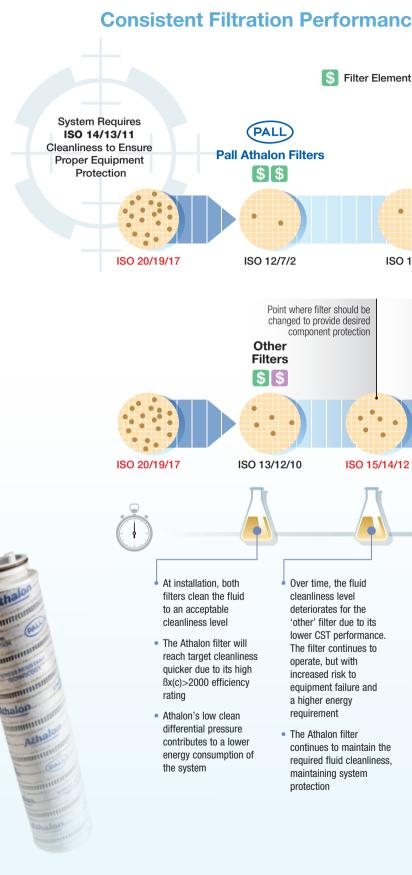
Coreless/Cageless Construction

- 60% lighter than comparable filter elements with cores
- Reduces disposal costs (filter elements are incinerable, shreddable or crushable)

Simple to Install and Inexpensive to Maintain

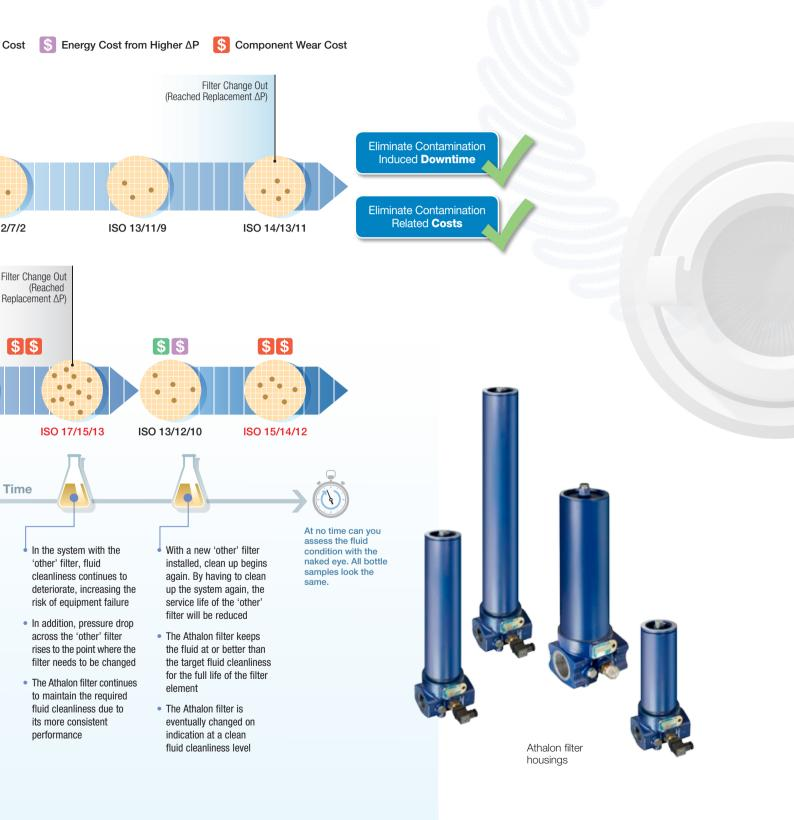
 Common port and mounting interfaces and cover servicing makes maintenance quick and easy to perform with the minimum of basic tools





ongest, for the Greatest Value

e Throughout a Long Service Life



Athalon Filter Elements Beta_{x(C)}≥2000 Rated Stress-Resistant Filters

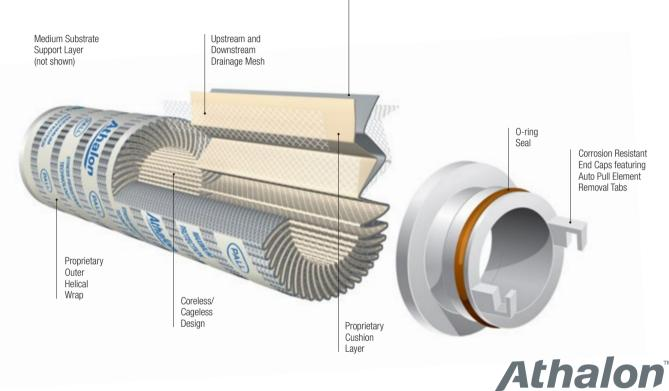
Over the years, Pall's continuous media development program has made many advances in the state-of-theart in fluid clarification.

Athalon filters represent another industry first for lube and hydraulic filters with an unequalled $\text{Beta}_{x(c)} \ge 2000$ removal efficiency rating. This enhanced performance ensures equipment protection and extends component and fluid life.

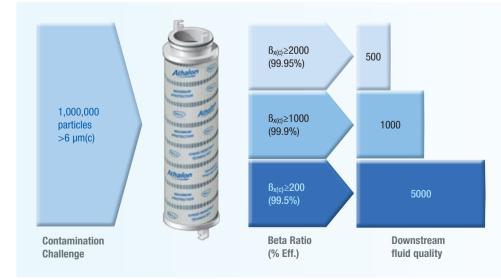
'Setting new standards in filter element design'

Beta_{x(c)}≥2000 rated Stress Resistant media Technology in a Laid-Over Pleat configuration: Inert, inorganic fibers securely bonded in a fixed,

tapered pore structure with increased resistance to system stresses such as cyclic flow and dirt loading.



Why Beta_{x(c)}≥2000?




Athalon Filters

- 10x better efficiency compared to the common performance standard filter with $\beta_{x(c)}$ >2000 rating
- Significantly fewer passes required to reach target cleanliness level
- Reduces equipment maintenance and unscheduled downtime costs

The Athalon Design Advantage

Laid-over Pleating

- Allows more filtration area to be packed into a given filter element envelope
- Creates uniform flow distribution through the filter element
- Protects against pleat collapse and bunching



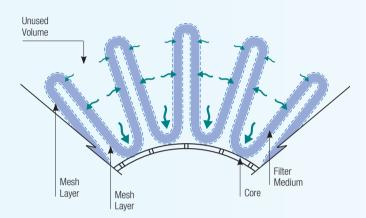


Figure 1. Conventional pleated filter element construction, showing Non-uniform flow distribution in a traditional fan-pleat filter.

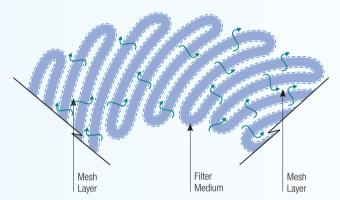


Figure 2. Ultipleat filter element construction, showing uniform flow distribution.

Beta_{x(c)}≥2000 Stress-Resistant Technology

- Maximum control of damaging particles
- Consistent, superior performance over the full service life of the filter
- > The ultimate protection against contaminant induced costs

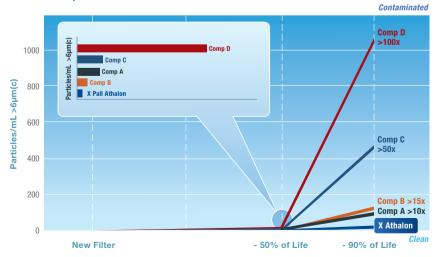
Giving customers what they pay for

A critical measure of a filter's performance is it's ability to sustain fluid cleanliness throughout its service life.

This graph compares an Athalon 7µm(c) rated filter to competitors' products with equivalent ratings.

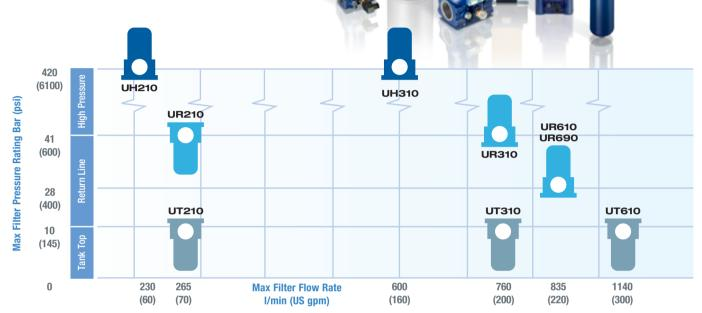
While all filters provide good fluid cleanliness early in service life, only Athalon filters produce sustained fluid cleanliness over the life of the filter.

Comparative Performance



The Athalon Series of Housings

- High pressure, return line, and in-tank filter designs
- Pipe, flange, and manifold connection options
- Simplex and duplex configurations
- Pressures to 420 bar (6100 psi)
- Flows up to 1500 I/min (400 USgpm)





Athalon Auto-Pull mechanism

- When the filter cover is unscrewed, tabs on the filter element endcaps lock into hooks in the cover
- As the cover is removed, the filter element is automatically pulled from the tube, eliminating the need to handle or forcefully pull the element from the housing



Cover Service for safer handling

- Cover service makes filter element change simple, quick and safer for operators
- The filter element is withdrawn as the cover is unscrewed.



Predictable Element servicing

- Athalon filters can be fitted with Pall's Deltadyne[™] electrical or mechanical differential pressure indicators, or on tank-top mounted filters, a visual pressure gauge.
- Activation gives early warning of the need for filter change

Athalon Element Specifications

Element Collapse/Burst Rating (ISO 2941)

10 bard (150 psid)

Flow vs. Pressure Drop (ISO 3968)

See appropriate Ultipleat SRT housing literature.

Fluid Compatibility (ISO 2943)

Compatible with petroleum oils, water glycols, water-oil emulsions, and high water containing fluids. Fluorocarbon seals are standard, enabling use with industrial phosphate esters, diesters, and specified synthetics.

Flow Fatigue (ISO 3724)

Contact factory; filter element pleats are fully supported, both upstream and downstream to achieve excellent fatigue cycle life.

Multi-pass filter ratings (per ISO 16889)

Fabrication Integrity (ISO 2942)

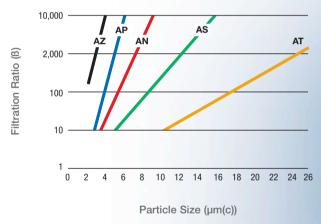
Fabrication integrity is validated and assured during the manufacturing process by numerous evaluations and inspections including Bubble Point testing.

Temperature Range

Fluorocarbon seals: -29° C (-20° F) to $+120^{\circ}$ C ($+250^{\circ}$ F) **Note:** Maximum 60° C (140° F) in water based fluids. Other seal materials available on application

Quality Control

All filter elements are manufactured by **Pall** to exacting procedures and strict quality controls. Filter elements are checked against rigorous ongoing validation test protocols within Pall Corporation. **Pall** is accredited to ISO 9001 and QS 9000.



Cleanliness Code Ratings

Code	β _{x(c)} ≥2000 per ISO 16889	CST Rating*
AZ	3	07/04/01
AP	5	11/08/03
AN	7	13/09/04
AS	12	15/11/06
AT	25	16/14/08

 * CST: Cyclic Stabilization Test to determine filter rating under stress conditions, based on SAE ARP4205

Note these ISO codes are laboratory measurements under standard conditions. Cleanliness measured in actual operation will depend on operating conditions and sampling method.







Pall Corporation

25 Harbor Park Drive Port Washington, NY 11050 +1 516 484 3600 telephone +1 800 289 7255 toll free US

Portsmouth – UK +44 (0)23 9233 8000 telephone +44 (0)23 9233 8811 fax industrialeu@pall.com



Better Lives. To see how Pall is helping enable a greener, safer and more sustainable future, visit www.pall.com/green.

Visit us on the web at www.pall.com

Pall Corporation has offices and plants throughout the world. For Pall representatives in your area, please go to www.pall.com/contact

Because of technological developments related to the products, systems, and/or services described herein, the data and procedures are subject to change without notice. Please consult your Pall representative or visit www.pall.com to verify that this information remains valid.

© Copyright 2016, Pall Corporation. Pall, (PALL), and Athalon are trademarks of Pall Corporation. © indicates a trademark registered in the USA. BETTER LIVES. BETTER PLANET. and Filtration. Separation. Solution.sм are service marks of Pall Corporation.

Filtration. Separation. Solution.sm